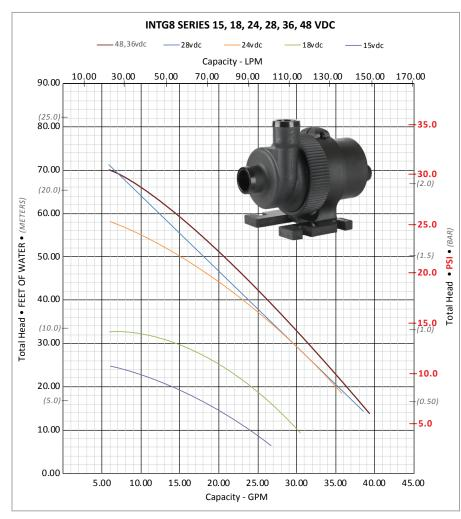
# GRIpumps.com



INTG8 Series • Performance @ Maximum Flow						
Voltage	Flow (GPM)	Flow (L)	Ttl. Hd. (Ft)	Ttl. Hd. (PSI)	Ttl. Hd. (BAR)	Ttl. Hd. (M)
48   36vdc	39.0	147.6	13.84	6.00	0.41	4.22
28vdc	39.0	147.6	14.19	6.50	0.42	4.32
24vdc	36.0	136.3	18.0	7.76	0.54	5.46
18vdc	31.0	117.3	9.00	3.90	0.27	2.75
15vdc	27.0	102.2	6.36	2.76	0.19	1.94



Note: Testing performed in a controlled laboratory environment. Actual performance may vary (+) or (-) 10% from the information shown.

Do Not Run Pumps Dry. Pumps must be in a continuous flooded suction environment.

Specifications			
Maximum System Pressure: 75 psi			
Approximate Weight (w/ external box): 5.1 lbs (2313.32 grams)			

Materials In Contact With Solution				
Body: PPS	Housing: PPS	Static O-Ring:		
Impeller: PPS	Pump Shaft: Ceramic	EPDM, FKM		

### **Motor Specifications**

Ports: 1.25" MHB

**Motor:** Integrated, Brushless

**Supply Voltage:** 12-24, 36, 48 VDC

## **Electronics Maximum Power:** 390 Watts

To protect the control board, each Integrity Series pump will be issued with a Maximum Power limit (Watts). To stay within this limit, the recommended fuse size (Amps) will be based on the voltage supplied.

#### **Control Options**

- Direct Supply Voltage: Speed of the pump determined by the voltage supplied
- Analog: 0-5v DC signal
- Digital: PWM
- CAN-Bus: J1939 Contact GRI.
- Tachometer: Feedback option available

### **Maximum Fluid Temperature Rating Chart**

Controller Position	Maximum Fluid Temp Rating
Separate from pump	221°F (105°C)
Within pump's housing	Not available
Various factors influence the rec- ommended maximum temperature rating. These factors play a role in determining the pump's life and ap- plied warranties. In some applica- tions, a higher maximum fluid tem- perature rating may be warranted.	Factors influencing maximum temperature rating include, but are not limited to:  • Starting temperature of fluid in system  • Ambient temperature  • Required performance, application's specifications  • Run time

### Optional Agency Approvals RoHS/REACH

**Contact GRI** 

**UL778**: Motor-Operated Water Pumps

SAE J1455: Contact GRI

Many GRI pumps are RoHS & REACH compliant. For declarations by specific model numbers, please contact GRI.

#### IP (Ingress Protection)

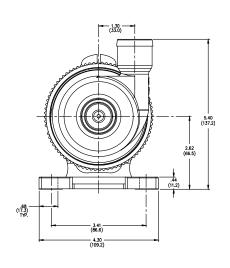
**IP68:** No ingress of dust, protection against continuous water immersion.\*

\* Upon request only. Minimum quantities may be required.

# INTG 8

# **GRIpumps.com**

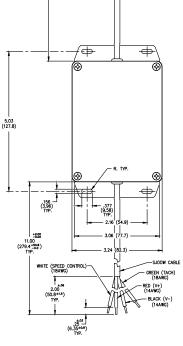




GSRI PUMPS

- 6.16 -(156.5)

INTG8 Series Typical Dimensional Drawing. OEM options are available. Please contact GRI to discuss.



Integrity Series Pumps are designed and manufactured specifically for OEM customization. If you don't immediately find a pump that meets your exact requirements, our dedicated Pump Team is ready to work with you in developing a solution specific to your application.

Model	<b>Voltage</b> (VDC)	Speed Control	Lead Wires	<b>Max. Flow</b> GPM (LPM)	<b>Max. Head</b> Feet (PSI) (m)	Connections Inlet/ Outlet (Inches)	0-Ring Material
INTG8-242	15-28	Direct	2 wires (+), (-)	39.0 (147.6)	77.0 (33.4) (23.5)	1.25 MHB	EPDM
INTG8-244	24.0	PWM / Analog (0-5v Nominal)	4 wires (+), (-), Speed Control, Tach	36.0 (136.3)	59.0 (25.6) (18.0)	1.25 MHB	EPDM
INTG8-482	36, 48	Direct	2 wires (+), (-)	38.0 (143.8)	69.0 (30.0) (21.0)	1.25 MHB	EPDM
INTG8-484	48.0	PWM / Analog (0-5v Nominal)	4 wires (+), (-), Speed Control, Tach	38.0 (143.8)	75.0 (32.5) (22.8)	1.25 MHB	EPDM
Connectors: MHB = Male Hose Barb   O-Ring Material: EPDM = Ethylene Propylene Diene Monomer, FKM = Fluoroelastomer (Available on request)							